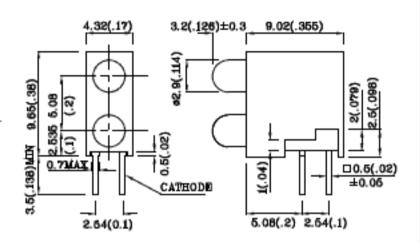


Part Number: XYN2LUG11D

T-1 (3mm) BI-LEVEL LED INDICATOR

Features

- PRE-TRIMMED LIADS FOR PC MOUNTING.
- I.C.COMPATIBLE.
- WIDE VIEWING ANGLE.
- BLACK CASE ENHANCES CONTRAST RATIO.
- HIGH RELIABILITY LIFE MEASURED IN YEARS.
- UL RATING : 94V-0.
- HOUSING MATERIAL: TYPE 66 NYLON.
- RoHS COMPLIANT.



Notes:

- 1. All dimensions are in millimeters (inches).
- 2. Tolerance is $\pm 0.25(0.01^{\circ})$ unless otherwise noted.

Absolute maximum ratings (T _A =25°C)		UG (GaP)	Unit		
Reverse Voltage	VR	5	v		
Forward Current	IF	25	mА		
Forward Current (peak) 1/10Duty Cycle 0.1ms Pulse Width	ips	140	mА		
Power Dissipation	Pτ	105	шW		
Operating Temperature	TA	-40 ~ +85	°C		
Storage Temperature	Tstg	-40 ~ +85			
Lead Solder Temperature [2mm below package base]	260°C For S Seconds				
Lead Solder Temperature [5mm below package base]	260°C For 5 Seconds				

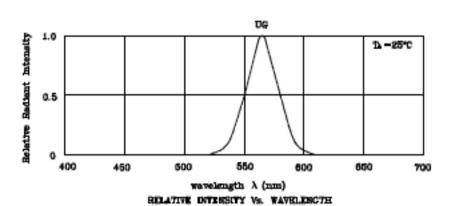
Operating Characteristics (TA=25°C)	UG (GaP)	Unit	
Forward Voltage (typ.) (IF=10mA)	VF	2.0	v
Forward Voltage (max.) (IF=10mA)	VF	2.5	v
Reverse Current (VR=5V)	IR	10	uA
Wavelength of Peak Emission (IF=10mA)	λP	565	nm
Wavelength of Dominant Emission (Ip=10mA)	λD	568	nm
Spectral Line Full Width At Half-Maximum (Ip=10mA)	Δλ	30	nm
Capacitance (VF=0V, f=1MHz)	Ċ	15	рF

Part Number	Emitting Color	Emitting Material	Lens-color	Luminous Intensity (IF=10mA) mcd		Wavelength nm λ P	Viewing Angle 2 9 1/2
				min.	typ.		
XYN2LUG11D	Green	GaP	Green Diffused	8	19	565	40°
Dublished Dea	e : MAY 07,2005	D	awing No : XDSA7934	V1	Charl	ked : B.L.LIU	P.1/3

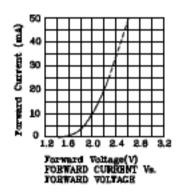


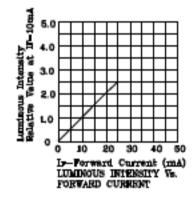
Part Number: XYN2LUG11D

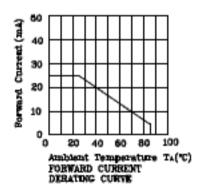
T-1 (3mm) BI-LEVEL LED INDICATOR

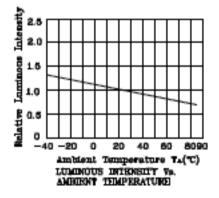


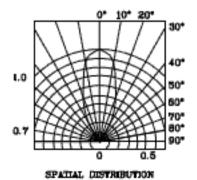
♦ UG











Published Date: MAY 07,2005 Dra

Drawing No: XDSA7934

V1

Checked : B.L.LIU

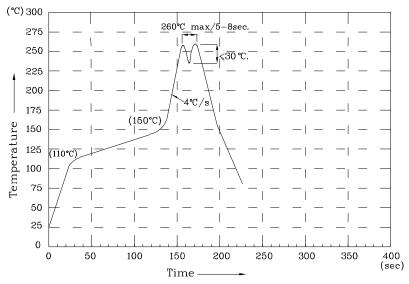
P.2/3



Part Number: XYN2LUG11D

T-1 (3mm) BI-LEVEL LED INDICATOR

Wave Soldering Profile For Lead-free Through-hole LED.



NOTES:

- 1.Recommend the wave temperature 245°C \sim 260°C.The maximum soldering temperature should be less than 260°C.
- 2.Do not apply stress on epoxy resins when temperature is over 85 degree°C.
- 3.The soldering profile apply to the lead free soldering (Sn/Cu/Ag alloy).
- 4. No more than once.

Remarks:

If special sorting is required (e.g. binning based on forward voltage, luminous intensity, or wavelength), the typical accuracy of the sorting process is as follows:

1. Wavelength: +/-1nm

2. Luminous Intensity: +/-15%

3. Forward Voltage: \pm -0.1V

Note: Accuracy may depend on the sorting parameters.

Published Date : MAY 07,2005 Drawing No : XDSA7934 V1 Checked : B.L.LIU P.3/3